



- 3-channel Temperatur Guard for PT-100 element (RTD)
- 2,3 or 4-wire PT 100 connection via mini MCR Converter
- Triple relay for more flexibility
- · A wide range of scaling available
- Very fast analogue output (<50mS), (F-version)
- "Highest up function"

Specifications

Auxiliary Voltage:	100-120, 200-240, 380-415V, 440-460 or 480VAC 40-70Hz (Fuse 0.5A)		
Optional Auxiliary	, ,		
Voltage:	24, 48 or 110VDC (Fuse 2A)		
DC Input signal:	0-10, 0-20 or 4-20mA		
Scale Range:	Variation of ranges between: -150 °C to +850 °C		
	Can also be scaled in Fahrenheit: -238 °F to +1562 °F		
Contact rating:	AC: 100VA -250V/2A max. DC: 50W -100V/1A max.		
Supply tolerance:	± 10%		
Power rating:	1,5VA		
Adjustments Trip Warning: Trip Alarm:	Trip level Delay 0-100% of FSD 0-30 secs 0-100% of FSD 0-30 secs		
Analogue outputs: F-Versions	Up to 20mA, max 500ohm Up to 10V, min 100kohm		
Temperature:	-20 to +70°C		
Weight:	0.6kgs		
Front protection:	IP52 (IP65 optional)		

The unit meets EN 61010-1 Cat. III, Pollution degree 2 and the relevant environmental and EMC tests specified in EN 61326-2-4 to comply with the requirements of the major Classification Societies.

Temperature Measuring Transducer Mini MCR Converter

See page 2 for connection and setting.



Application

The KPM303x is a digitally controlled temperature guard/controller for monitoring of temperature of machine bearings, windings etc.

The warning relay can be used to trip non-essential load or start a cooling fan and the alarm relay may be used to trip the total load.

KPM303x can be scaled for a wide variation of ranges between -150 and up to +850 Degrees Celsius or to a Fahrenheit scale.

An AC or DC auxiliary voltage is required for the unit. A green LED indicates POWER on. Start of monitoring function is delayed when power is switched on (default 2 secs delay). In this way false tripping during power up is avoided.

The precision DIN96 moving coil meter reads the monitored parameter, and has low-reflection glass to ease reading at a distance.

The triple-zone status LEDs at a glance gives the clear safety message:

- -ALARM
- -WARNING
- NORMAL

KPM303C is the standard version with no analogue output. The optional F-versions has an isolated analogue output signal proportional to meter deflection.

The units three C/O relay outputs and trip levels and trip delays are user settable on unit rear to suit most applications.

Relay trip lamps (Red LED) flash instantly (approx. 1 flash per second) when the trip level is passed, the relay trips after elapsed delay. The lamp changes state and the trip relay operates after the pre-set delay. If a trip condition ends during the delay interval, the timer will automatically reset.

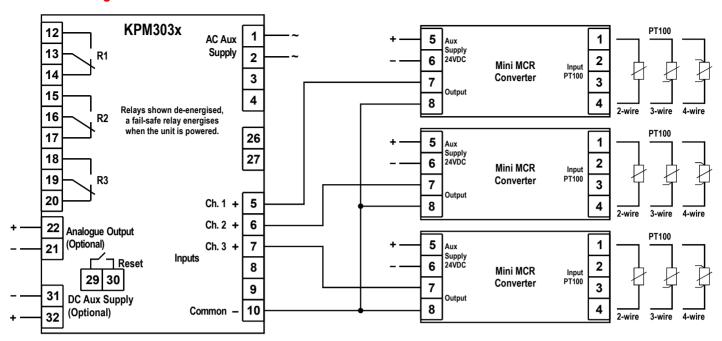
As standard the unit is supplied for automatic reset. Manual reset (latching relays) is optional (All G-versions).

The "highest up" function highlights the highest level of hazard in the system, and only alerts the operator when conditions for an impending danger are present.

Norway

KPM303x

Connection diagram



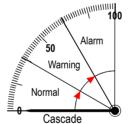
Relay Reset

Any latched relay is reset by linking terminals 29 and 30 or by interrupting the voltage input to terminal 1.

Relay	Operation	Relay Configuration: Cascade		
	Warning	Alarm	Fail Safe	Latch
R1		/	/	*/
R2				*/
R3				*/

Latch	Output
-	-
-	Χ
Х	-
X	Х
	- X

The relay operation is delayed in the arrow direction, the reset is instantaneous. Both trip levels can, independently, individually set over the scale range (0-100% FSD).



Customer setting PT 100 type must be sett by custmer.

		DIP \$1 1 2	Connection System
t	ON OFF		2-wire
	ON OFF		2-wire
	ON OFF		3-wire
	ON OFF		4-wire




Analogue Output

All **F-versions** have an analogue output proportional to meter reading. The signal is specifically intended as input to a control system or for remote monitoring of the measured parameter. Other outputs available on request.

Add suffix from table below to type designation to specify output required:

O/P1	0 - 10mA	O/P6	N/A
O/P2	0 - 20mA	O/P7	N/A
O/P3	4 - 20mA	O/P8	0-10V
O/P4	N/A	O/P9	0,2 - 10V
O/P5	N/A	O/P10	4,3 - 20mA

Dimensions



The MEGACON policy is one of continuous improvement, consequently equipment supplied may vary in detail from this publication.

ORDERING INFORMATION

Product type : KPM303C Auxiliary supply : 230VAC Temp range : 0-300 Degrees C Output signal : 4-20mA

Example : KPM303C, 230VAC, 0-300 Degrees C



Norway Denmark United Kingdom