KEC101x



- **Single Phase Overcurrent Protection with Definite Time Trip** Delay
- Two individually settable overcurrent relays
- For use with 1A or 5A current transformers
- Very fast analogue output (<50mS), (F-version)
- Independent ammeter with full current scale

Specifications

Auxiliary Voltage: 100-120V, 200-240V,

380-415V, 440-460 or 480VAC 40-70Hz (Fuse 0,5A)

24, 48 or 110VDC (Fuse 2A)

Optional Aux. Voltage:

Supply tolerance: ± 10% Power rating: 1,5VA

1A CT or 5A CT, <0.1VA Current Input: AC: 100VA -250V/2A max. Contact rating: DC: 50W -100V/1A max.

Adjustments:

Trip level O/C1: 0-150% of FSD (FSD = Full Scale Deflection)

Trip delay O/C1: 0-30 secs Trip level O/C2: 0-150% of FSD Trip delay O/C2: 0-30 secs 2-50% Hysteresis:

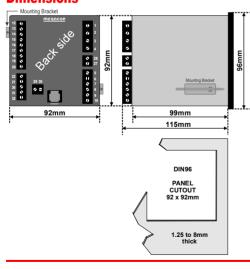
FLC: Min - Max (0-50% of FLC = Full Load Current)

Analogue outputs: Up to 20mA, max 500ohm (other on request) Up to 10V, min 100kohm

-20 to +70°C Temperature: Weight: 0.64kgs

IP52 (IP65 optional) Front protection:

Dimensions



Description

KEC101x series provides current overload protection of single phase generators or motors.

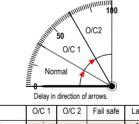
True RMS measurement not affected by heavily distorted waveforms provides highest up precision (1.0%) protection. Less than 50mS overcurrent detection.

The independent class 1,5 moving iron ammeter input (term. 26 & 27) MUST be externally connected to read phase current.

R1 energises when trip level one (Overcurrent 1) is exceeded and R2 trips when trip level two (Overcurrent 2) is exceeded. R3 is an extra status relay that energises if either alarm relay 1 or 2 is active and can be used for local indication, PMS input, alarm system input etc.

Fast response analogue output signal proportional to a range (KEC101F & KEC101GF).

User settable trip levels and delays. Colour of LEDs indicates alarm status. LEDs flash during count-



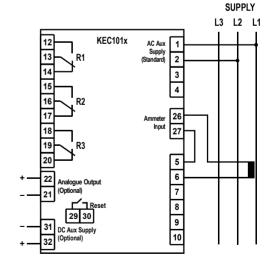
	O/C 1	O/C 2	Fail safe	Latch
R1	_/			*/
R2				*/
R3		/		*/

Relays shown de-energised. R2 is fail-safe and energises when unit is powered.

Models	Latch	Outpu
KEC101E	-	-
KEC101F	-	Х
KEC101G*	Х	-
KEC101GE*	¥	Y

Relay Reset

Any latched relay is reset by linking terminals 29 and 30 or by interrupting the voltage input to terminal 1



The unit meets EN 61010-1 Cat. III, Pollution degree 2 and the relevant environmental and EMC tests specified in EN 61326-2-4 to comply with the requirements of the major Classification Societies. The MEGACON policy is one of continuous improvement, consequently equipment supplied may vary in detail from this publication.

ORDERING EXAMPLE: KEC101F Type Aux. Supply: 200-240V 500/5A Input Current: 0-500/1000A Range: Analogue O/P: 4-20mA



Norway Denmark **United Kingdom**