KCQ332EJD22



- Precision Bus Coupler and Check Synchroniser
- Dead-bus facility
- Dead-incomer facility
- Bi-directional synchronising
- · Integral voltage differential protection, adjustable
- "Easy view" status presentation
- Generator speed reference (analogue output)
- System status output

Specifications

Monitored Voltage Input:	25-500VAC, 40-70Hz
Aux. Supply:	AC: 100-120, 200-240, 380-415, or 440-460VAC, 40-70Hz (Fuse 0,5A) DC: 24 or 36-160V (Fuse 2A)
Voltage Tolerance:	± 10%
Contact Rating:	AC: 100VA - 250V/2A max. DC: 50W - 100V/1A max.
Adjustments: Phase angle: Retention time: High voltage: Low voltage: *Analogue output:	4-30 degrees 100-600mS 2-15% of net voltage 2-15% of net voltage -10/0/+10mADC = -5/0/+5Hz
*Optional output:	max 400ohm -3/0/+3VDC (-3/0/+3Hz) min 50kohm *Only active when Sync. mode is selected
Temperature:	-20 to +70°C
Weight:	0.7kgs
Front protection:	IP21

Unit meets IEC60092-504 and relevant environmental and EMC tests specified in IEC60068/60092 and IEC61000/60533 respectively, to comply with Classification Societies requirements.

Megacon is the inventor of the original, now industry standard "rotating" LED display, and a trendsetter in modern synchronisation control.

Description

KCQ332EJD22 provides both visual speed rotation, phase angel relationship and relay signal necessary to permit check synchronising of bus-tie breakers or dead-bus / dead-incomer connection. When used as a dead-bus or dead-incomer, the CB close relay will energise when either the bus I and/or bus II is "dead" AND the enable signal is closed.

The synchronising relay will close when the incomer (generator, busbar, etc.) voltage and phase angle have been within the limits during the set retention time.

Agreen lamp (CB close) will indicate the close command to the breaker.

There is lamp indication for reference source present (BUSI) and incomer status (BUSII).

A green lamp (VOLT OK) is lit when both voltages are within the set limits.

KCQ332EJD22 is only available with separate AC or DC auxiliary supply.

Applications

KCQ332EJD22 is to be used as bus coupler. Any two phases (or phase-neutral) can be used for synchronising as long as it is the same two phases on both side of the breaker.

The unit is meant for manual and semi-automatic synchronising only since there is no compensation for the breaker closing time.

For automatic synchronising, the KCQ104x2 "SPOT ON" principle should be used to obtain compensation for breaker closing delay.

User settable limits and retention time on the front of the unit.

The analogue -10/0/+10mA output signal can be used as speed reference to a generator controller, with polarity and amplitude proportional to frequency difference between the two systems.

System status:

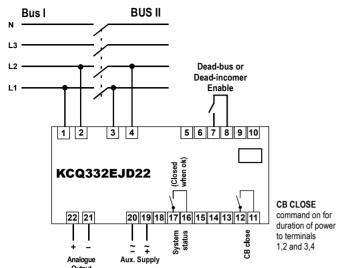
KCQ332EJD22 is fitted with a system status relay. As standard the unit is powered from generator side (terminal 3 & 4), when power is ok and unit is working correctly the relay activates. It will release on alarm or when unit is not powered. Separate auxiliary supply is needed for continuously system status.

Normal operation : Closed contact Alarm condition/unpowered : Open contact

BUS COUPLER RELAY WITH DEAD BUS AND/OR DEAD INCOMER

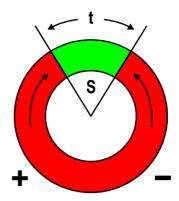
KCQ332EJD22

Connection



System "S"

Low-differential SECTOR synchronising



Description

System "S" the sector synchronising principle:

The KCQ332EJD22 is a low differential bi-directional bus coupler synchronising relay. The synchronising relay closes when the incomer frequency is close enough (diff 0,018 - 0,83Hz) to stay within the phase angle sector (S) for the set retention period (t).

Sector synchronisation is the classical alternative for applications which allows synchronisation accuracy and speed of synchronisation to be interrelated. There is no compensation for the breaker closing time.

Approximate synchronisation accuracy relative to 12 o'clock position (Df) can be calculated by the following formula:

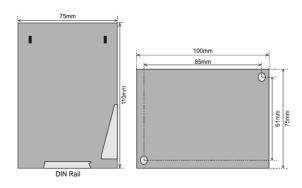
Df = (S:360)/t(secs)

Example: Set phase angle (S) to 10 degrees and retention time (t) to 500mS to obtain an accuracy of Df: (10/360)/0,5 = 0,055Hz

If the phase angle limit is set too low and retention time too high for very low differential synchronising, it can be difficult to achieve synchronisation. If there is a continuously fluctuating load between the two systems (for example to synchronise against a shaft generator when a vessel is in rough weather), the KCQ104x2 "SPOT-ON" principle is more suitable.

The "phase angle" setting on the front of the unit refers to the total phase angle sector (S), centred about 0°. Hence a setting of 10° means the sector spanning from -5° to +5°.

Dimensions



The MEGACON policy is one of continuous improvement, consequently equipment supplied may vary in detail from this publication.

ORDERING INFORMATION

Product type : KCQ332EJD22
Auxiliary supply : 230VAC
Network voltage : 450VAC



Norway
Denmark
United Kingdom

Page: 2 of 2